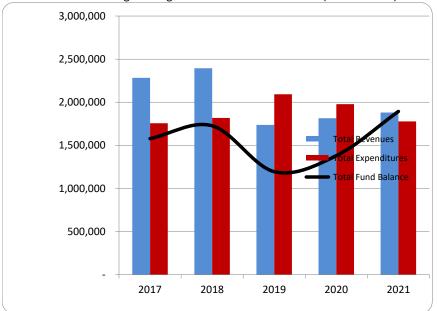
## CITIZEN'S GUIDE TO LOCAL UNIT FINANCES - Village of Almont (443010)

#### FINANCIAL POSITION

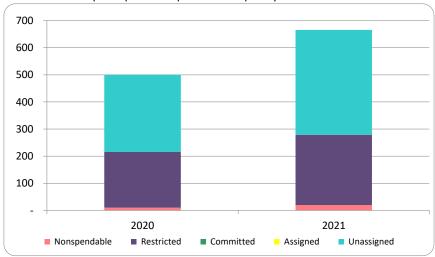
# 1. How have we managed our governmental fund resources (fund balance)?



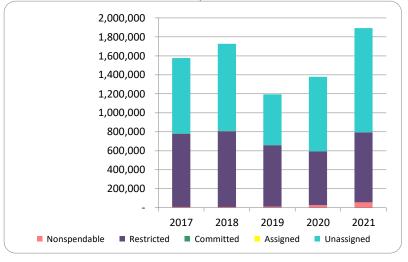
### 2. Compared to the prior year

	2020	2021	% change
Revenue	1,815,228	1,881,673	3.66%
Expenditures	1,977,833	1,777,082	-10.15%
Surplus (shortfall)	(162,605)	104,591	-164.32%
Fund balance, by component:			
Nonspendable	27,486	56,641	106.07%
Restricted	567,654	737,545	29.93%
Committed	-	-	N/A
Assigned	-	-	N/A
Unassigned	784,927	1,099,347	40.06%
total fund balance	1,380,067	1,893,533	37.21%

### 3. Fund balance per capita - compared to the prior year



## 4. Historical trends of individual components



## Commentary: